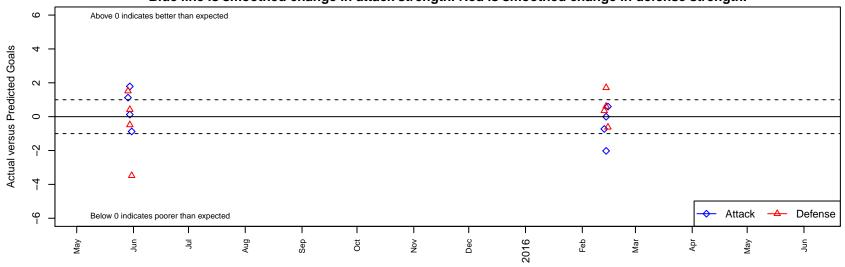
Pride SC 00 Predators B99

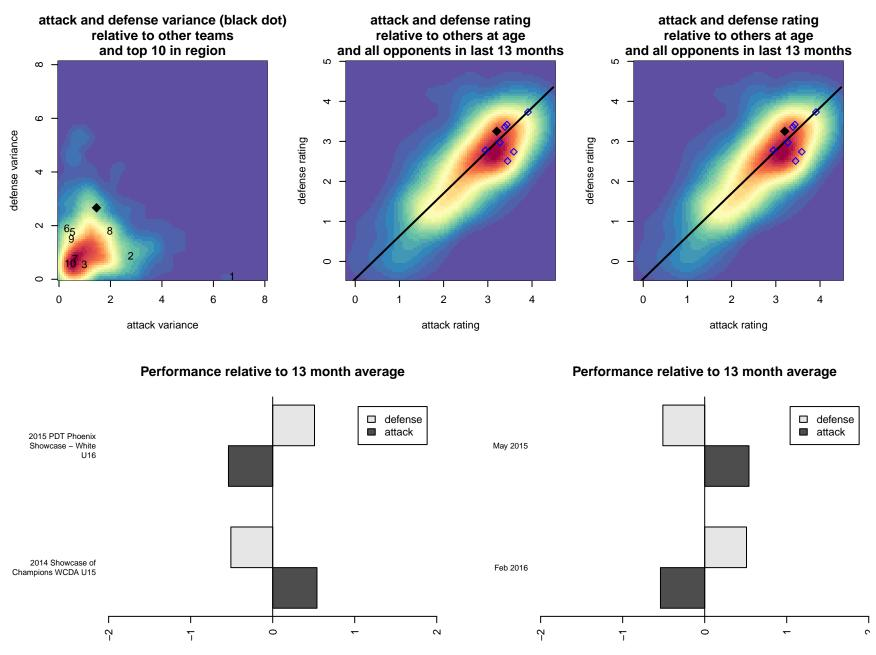
, CO B99 total strength=1731 attack=24.57 defense=25.85 notes= Predators alt names used: PRIDE SC PREDATORS '00B (CO) Venues played: 2014 Showcase of Champions WCDA U15 2015 PDT Phoenix Showcase – White U16

Pride SC 00 Predators B99

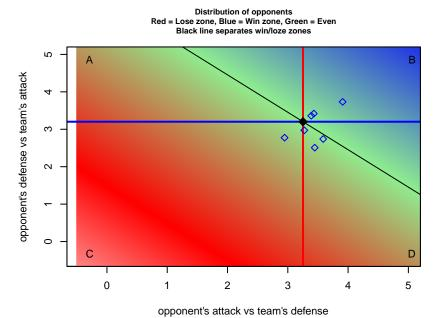
Dots are actual minus expected GF (blue circles) and GA (red triangles).

Blue line is smoothed change in attack strength. Red is smoothed change in defense strength.





average number of goals per game relative to expected average number of goals per game relative to expected



olot. A=Neither has attack advantage, B=Opponent has both attack and defense advantage, C=Opponent has both attack and defense disadvantage, D=Both have

date	home		away		venue	pred.home	pred.away
2016-02-15	Arsenal Colorado Gold B99	2	Pride SC 00 Predators B99	3	2015 PDT Phoenix Showcase – White U16	1.38	2.41
2016-02-14	Omaha FC Elite B99	1	Pride SC 00 Predators B99	0	2015 PDT Phoenix Showcase - White U16	1.61	2.02
2016-02-14	Pride SC 00 Predators B99	1	RSL Elite B99	0	2015 PDT Phoenix Showcase – White U16	1.00	1.71
2016-02-13	Eastside FC Red B99	1	Pride SC 00 Predators B99	1	2015 PDT Phoenix Showcase - White U16	1.35	1.73
2015-05-31	Pride SC 00 Predators B99	1	NM Rush 00 Nike B99	5	2014 Showcase of Champions WCDA U15	1.87	1.51
2015-05-30	Pride SC 00 Predators B99	3	Crossfire Premier A B99	1	2014 Showcase of Champions WCDA U15	1.21	1.42
2015-05-30	NM Rush 00 Nike B99	2	Pride SC 00 Predators B99	2	2014 Showcase of Champions WCDA U15	1.51	1.87
2015-05-29	WPFC Black B99	1	Pride SC 00 Predators B99	2	2014 Showcase of Champions WCDA U15	2.52	0.88